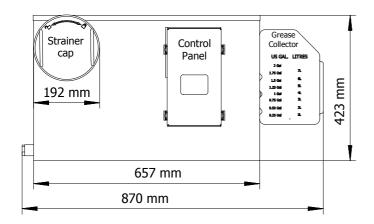
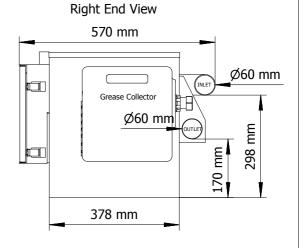


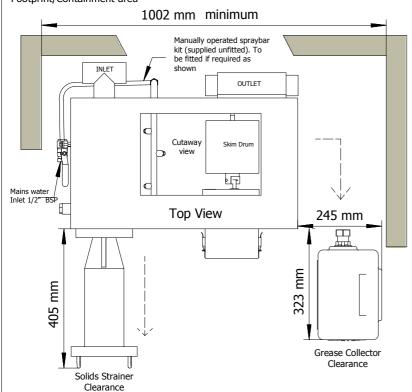
# GGX25 Grease Guardian 230 VAC Specification

### Front View





# Footprint/Containment area



#### TECHNICAL DATA Weight 38 kg (empty) Material Exterior, 16 gauge stainless steel, bright finish Stainless Steel and Acetal Plastic Components Interior\_ Tank Capacit 60 litres Maximum Flow R 1.58 Litres per Second Tank grease Retention Capacity\_ 57.4 pounds/26 kg Solid Strainer Capacity\_\_\_ 6.6 pounds/2.99 kg Skimming Rate 5 litres per hour Progamming/Control \_24 hour, 7 day, multi functional digital 230VAC, 1025Watts, 4.46 AMPS **Electrical Load**









## Standard Features

- Automatic grease removal mechanism
- Internal dry solids strainer
- Grease heating system
- PLC controller with LCD notifications
- Energy saving mode
- Builiding Management Control( zero volt contact for power status)
- Bidirectional Inlet and Outlet plumbing ports
- Quick Fit rubber couplings
- Manual spray bar system (supplied unfitted)
- Pipework and power cabling concealed at rear.
- 3 year guarantee

## Exclusions:

- RCD, IP socket, or any electrical supply devices beyond mains cord/plug as supplied.
- Pipework beyond inllet/outlet couplings /ventilation piping

Options: by FM Environmental on request:

- Tank support frame
- Upstream coarse solids strainer modules
- Upgrade to internal automatic spraybar system
- Externally mounted blower system (for surface scum dispersal)
- Sample valve (150mm addtional length in outlet pipework required)

## Key Installation Notes:

Allow for the minimum clearances shown, including clearance for pipe connections and user access to front of unit

Unit should be plumbed at a gravity fall (1:40 for maximum perfornance)

Control panel should be fully accessible to service personnel

Electrical supply is single phase. An RCD/ELCB rated 30mA must be installed for all Grease Guardian electrical supplies

Observe all local plumbing regulations for pipe venting, trapping.

Observe all local safety and hygiene regulations

Note: Not to be treated as an installation guide. Installation guide in full is issued on supply of system.